

# 2022 Benefits Guide

2022-2023 Plan Year



## ONEDIGITAL




## WELCOME TO YOUR INTERACTIVE BENEFITS GUIDE EXPERIENCE.

### Welcome to

OPEN ENROLLMENT


















## HOW TO USE THIS GUIDE

### LINKED ICONS

When you see the icons below, click to link out to websites, download documents, or learn more!



### NAVIGATION SIDEBAR

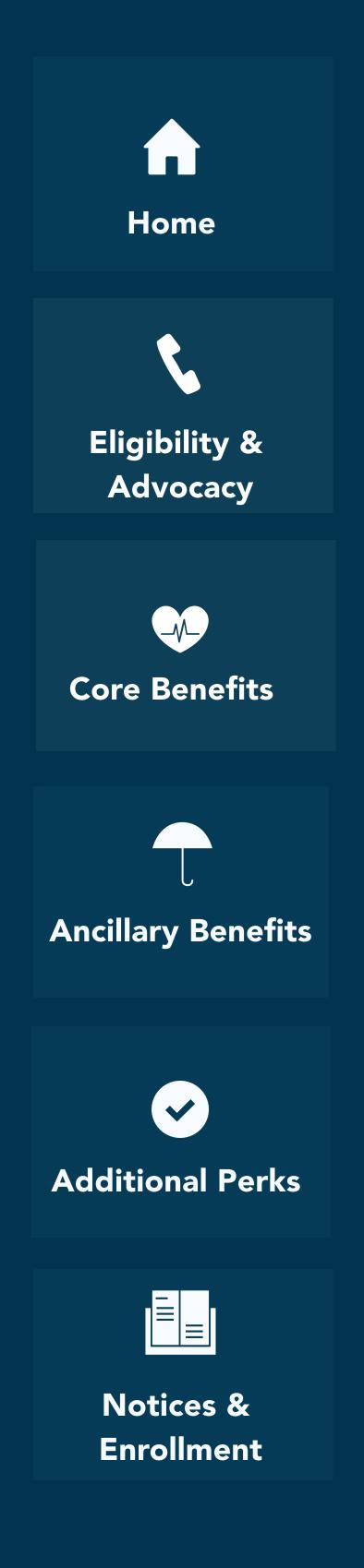
Click the links in the navigation sidebar to skip ahead to any section you'd like to explore.



### SAVE THIS URL FOR FUTURE USE

You'll want to refer back to this guide throughout the year as benefit questions come up. Save this guide to your desktop or bookmark it for easy use in the future.





## **OPEN ENROLLMENT**

Open Enrollment runs from May 16 - May 27. All employees must re-elect benefits for the upcoming year.

#### Your benefits will be active starting July 1, 2022.

## ENROLL HERE

## **INSURANCE IS COMPLICATED. ONEDIGITAL UNDERSTANDS.**

**Client Advocate Center: We respond. We act. We help.** 

- Assistance with benefits and coverage questions
- Support with billing issues, claims and appeals
- Process enrollment changes and locate ID cards
- Locate in-network providers
- and more!

## **MID-YEAR CHANGES**

Once Open Enrollment ends, the only time you are allowed to make changes to your benefits elections in the middle of the year is if you experience a qualified mid-year change. Examples may include getting married or divorced, having a baby or adopting, or gaining or losing coverage.

You must notify Human Resources within 30 days of the midyear event to be eligible to change your elections.





## **CHANGES FOR 2022** Your Benefits

- Florida Blue will continue to be your medical insurance provider with the same plan offerings: 2 HMO Plans and 2 PPO Plans
- The great news is that there are no rate increases. Even though the rates increase, CSCF is absorbing the cost of the increase
- MetLife will continue to be your dental and vision provider. There is no increase this year to dental or vision rates!

### New in 2022 - Flores & Associates will be the new administrator for all FSA plans

- Flores will be the new FSA administrator effective 7/1/22
- You will receive a new debit card by July 1st with your new 2022-2023 elections
- All claims for services incurred through 6/30/22 will need to be submitted to PlanSource by 7/31/22
- Any rollover funds (up to a maximum of \$570) will be transitioned from PlanSource to Flores and may not be available until mid-August. More information will be provided regarding accessing these funds

The benefit plan information shown in this guide is illustrative only. To the extent the benefit plan information summarized herein differs from the underlying plan details specified in the insurance documents that govern the terms and conditions of the plans of insurance described in this guide, the underlying insurance documents will govern in all cases.





## **MEDICAL - FLORIDA BLUE**

Medical insurance helps you pay for preventive care, routine health needs, prescriptions, and advanced procedures by cost-sharing with your insurance provider.

FLORIDA BLUE	BlueCare HMO HSA	IN-NETWORK BENEFITS	BlueOptions PPO HS/	A IN-NETWORK BENEFITS
DEDUCTIBLE	Individual: Family:	\$2,000 (applies to employee only coverage only) \$4,000	Individual: Family:	\$2,000 (applies to employee only coverage only) \$4,000
OFFICE VISITS	Primary Care: Specialist: Urgent Care:	Deductible only Deductible only Deductible only	Specialist:	Deductible only Deductible only Deductible only
PROCEDURES	Inpatient: Outpatient: Emergency Room:	Deductible only Deductible only Deductible only	Inpatient: Outpatient: Emergency Room:	Deductible only Deductible only Deductible only
PRESCRIPTIONS	Generic: Brand: Non-Preferred Brand:	<ul><li>\$10 after deductible</li><li>\$50 after deductible</li><li>\$80 after deductible</li></ul>		<ul><li>\$10 after deductible</li><li>\$50 after deductible</li><li>\$80 after deductible</li></ul>
OUT-OF-POCKET MAXIMUM	Individual: Family:	\$4,000 \$8,000	Individual: Family:	\$4,000 \$8,000
PREMIUMS BI-WEEKLY (24 DEDUCTIONS)	Employee: Employee + Spouse: Employee + Child(ren) Family:	\$0.00 \$37.46 \$30.22 \$50.37	Employee: Employee + Spouse: Employee + Child(ren) Family:	\$89.98

The rates and benefit plan information shown in this guide are illustrative only. To the extent the rates or the benefit plan information summarized herein differs from the underlying plan details specified in the insurance documents and/or plan document(s) that govern the terms and conditions of the plans described in this guide, the underlying insurance and/or plan documents will govern in all cases. The insurance carrier will determine the actual rates based upon the final member enrollment, plan selection, funding, type, and eligibility criteria. Until that time, and the carrier's final communication, the rates will be subject to change.

#### Hover over the insurance terms below to learn what they mean!



<b>C</b> A	<b>IN-NETWORK</b>
SA	BENEFITS



## **MEDICAL - FLORIDA BLUE**

Medical insurance helps you pay for preventive care, routine health needs, prescriptions, and advanced procedures by cost-sharing with your insurance provider.

Hover over the insurance terms below to learn what they mean!

FLORIDA BLUE	BlueCare HMO COPAY	<b>IN-NETWORK BENEFITS</b>	BlueOptions PPO COPA	Y IN-NETWORK BE	NEFITS		
DEDUCTIBLE	Individual: Family:	\$1,500 \$3,000	Individual: Family:	-			
OFFICE VISITS	Primary Care: Specialist: Urgent Care:	\$65	Primary Care: Specialist: Urgent Care:	\$65			
PROCEDURES	Inpatient: Outpatient: Emergency Room:	20% after deductible 20% after deductible (hospital) \$250 copay	•	20% after deductible 20% after deductible (he \$250 copay	ospital)		
PRESCRIPTIONS	Brand:	\$10 \$50 \$80	Generic: Brand: Non-Preferred Brand:	\$50		Save Prescri	
OUT-OF-POCKET MAXIMUM	Individual: Family:	\$3,000 \$6,000	Individual: Family:				
PREMIUMS BI-WEEKLY (24 DEDUCTIONS)	Employee: Employee + Spouse: Employee + Child(ren) Family:	\$20.65 \$98.30 \$79.30 \$132.17	Employee: Employee + Spouse: Employee + Child(ren) Family:	\$175.40			

If you opt out of the medical plan and provide proof of eligible other coverage, CSCF will provide you with an additional \$153.84 opt out credit per pay period

The rates and benefit plan information shown in this guide are illustrative only. To the extent the rates or the benefit plan information summarized herein differs from the underlying plan details specified in the insurance documents and/or plan document(s) that govern the terms and conditions of the plans described in this guide, the underlying insurance and/or plan documents will govern in all cases. The insurance carrier will determine the actual rates based upon the final member enrollment, plan selection, funding, type, and eligibility criteria. Until that time, and the carrier's final communication, the rates will be subject to change.



### FLORIDA BLUE TELADOC



Your life is an adventure, and Teladoc affords you the convenience of receiving medical care while on the go. **Connect with a board-certified doctor over the phone or video chat to receive immediate and costeffective care** wherever life's journey may take you. Teladoc offers mental health visits with a doctor or therapist. Telehealth is a free service when enrolled in a Florida Blue Plan.

The Truth about Telemedicine









If you think your physical health alone is related to your overall performance, think again. Total Wellbeing as a whole is comprised of 5 elements: **physical**, **financial**, **communal**, **emotional**, and **purpose**. To build your overall wellbeing, you have to make sure all of these elements are being "exercised".



## WELLBEING



Hover over the icons to learn more!

### THE HARTFORD EMPLOYEE ASSISTANCE



You encounter more than just health concerns throughout your life. Manage life's curveballs with a confidential and complimentary program designed to provide **counseling, support, and resources for a variety of personal issues** like stress and anxiety, relationship struggles, substance abuse, eldercare, financial worries, and much more. **Get the FREE support you need today!** Call 800-964-3577





### HSA BANK

## **HEALTH SAVINGS ACCOUNT**

Take advantage of triple tax savings through an HSA. Reduce your taxable income by contributing into this account, purchase qualified healthcare items free of tax, and earn tax-free interest on HSA investment dollars. Unused funds will roll over from year to year.

### You must be enrolled in the company HSA-Qualified Medical Plan to be eligible for an HSA.

**2022 HSA MAXIMUM CONTRIBUTIONS** (After Employer Contribution) **Individual: \$2,150** Family: \$5,800

### **EMPLOYER HSA CONTRIBUTIONS** \$1,500 annually (\$125 per month)

If you are age 55 or older, you can contribute an extra \$1,000 each year through the HSA Catch-Up Contribution.



The benefit plan information shown in this guide is illustrative only. To the extent the benefit plan information summarized herein differs from the underlying plan details specified in the insurance documents that govern the terms and conditions of the plans of insurance described in this guide, the underlying insurance documents will govern in all cases.



Learn 8 Life-Changing HSA Tips in Under 8 Minutes!



## FLORES AND ASSOCIATES FLEXIBLE SPENDING ACCOUNT

FSA accounts allow you to receive an advanced loan to assist with qualified expenses. Determine your per paycheck contribution in the beginning of the year, and then spend those funds on qualified health expenses or dependent care expenses as needed before the plan year ends. Any money set aside every paycheck is income taxfree!

There are multiple different types of FSAs you can open, so learn more about your specific plan by reviewing your plan documents!

### **2022 FSA MAXIMUM CONTRIBUTIONS**

Health Care FSA: \$2,850 Limited Purpose FSA: \$2,850 Dependent Care FSA: \$5,000



The benefit plan information shown in this guide is illustrative only. To the extent the benefit plan information summarized herein differs from the underlying plan details specified in the insurance documents that govern the terms and conditions of the plans of insurance described in this guide, the underlying insurance documents will govern in all cases.

Learn how to use your FSA





## **DENTAL - METLIFE**

Good dental hygiene has substantial impact on your overall health. Prevent both oral conditions and other diseases through regular preventive dental care. Hover over the insurance terms below to learn what they mean!

METLIFE NETWORK	LOW PPO IN-NETWORK	MID PPO IN-NETWORK		
ANNUAL DEDUCTIBLE	Individual: \$50 Family: \$150	Individual: \$50 Family: \$150		
PREVENTIVE SERVICES	100%	100%		
BASIC SERVICES	20%	20%		
MAJOR SERVICES	50%	50%		
ANNUAL PLAN MAXIMUM	\$1,300	\$1,800		
ORTHO SERVICES	N/A	50% Children to Age 19		
ORTHO LIFETIME MAXIMUM	N/A	\$1,500		
PREMIUMS BI-WEEKLY (24 DEDUCTIONS)	Employee Only: <b>\$0.00</b> Employee + Spouse: <b>\$3.21</b> Employee + Child(ren): <b>\$4.06</b> Family: <b>\$6.24</b>	Employee Only: <b>\$1.27</b> Employee + Spouse: <b>\$3.60</b> Employee + Child(ren): <b>\$5.13</b> Family: <b>\$7.68</b>		

The rates and benefit plan information shown in this guide are illustrative only. To the extent the rates or the benefit plan information summarized herein differs from the underlying plan details specified in the insurance documents and/or plan document(s) that govern the terms and conditions of the plans described in this guide, the underlying insurance and/or plan documents will govern in all cases. The insurance carrier will determine the actual rates based upon the final member enrollment, plan selection, funding, type, and eligibility criteria. Until that time, and the carrier's final communication, the rates will be subject to change.

Re	mi	nder	( •	$\langle \rangle$
				VУ

Metlife does not send ID cards. Register online at Online.MetLife.com

**HIGH PPO IN-NETWORK** 

		$\equiv$
--	--	----------

\$50 \$150	Individual: \$50 Family: \$150		
100%	100%		
20%	10%		
50%	40%		
\$1,800	\$2,300		
50% en to Age 19	50% Adult + Children		
\$1,500	\$2,000		
nly: <b>\$1.27</b> se: <b>\$3.60</b> en): <b>\$5.13</b> ily: <b>\$7.68</b>	Employee Only: <b>\$3.12</b> Employee + Spouse: <b>\$4.15</b> Employee + Child(ren): <b>\$6.04</b> Family: <b>\$9.01</b>		



## **VISION - METLIFE**

Protect your sight and enjoy those sunsets even more with vision insurance. Receive both preventive and materials coverage. Hover over the insurance terms below to learn what they mean!

METLIFE	PPO IN-NETWORK	
EXAMS	\$10 Copay	
LENSES	Single: \$25 Bifocal: \$25 Trifocal: \$25	
FRAMES	\$150 Allowance + 20% off balance after a \$25 copay \$85 allowance after \$25 copay for Costco, Walmart and Sams's Club	
CONTACT LENSES	\$150 Allowance after \$25 copay	
FREQUENCY OF SERVICES	Exams: 1 x 12 months Lenses: 1 x 12 months Frames: 1 x 24 months Contact Lenses: 1 x 12 months	
<b>PREMIUMS</b> <b>BI-WEEKLY</b> (24 DEDUCTIONS)	Employee Only: <b>\$0.00</b> Family: <b>\$1.64</b>	

The rates and benefit plan information shown in this guide are illustrative only. To the extent the rates or the benefit plan information summarized herein differs from the underlying plan details specified in the insurance documents and/or plan document(s) that govern the terms and conditions of the plans described in this guide, the underlying insurance and/or plan documents will govern in all cases. The insurance carrier will determine the actual rates based upon the final member enrollment, plan selection, funding, type, and eligibility criteria. Until that time, and the carrier's final communication, the rates will be subject to change.





## LIFE - THE HARTFORD

of a premature loss.

#### **BASIC LIFE AND AD&D**

100% EMPLOYER PAID!

1 x your Earnings to a Maximum

**Note**: If you waived voluntary life insurance in the past, you will need to complete Evidence of Insurability forms and be approved for this benefit.



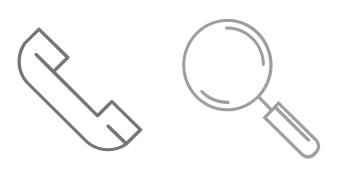
You can't put a price tag on your life, but you can protect your loved ones with life insurance in the event

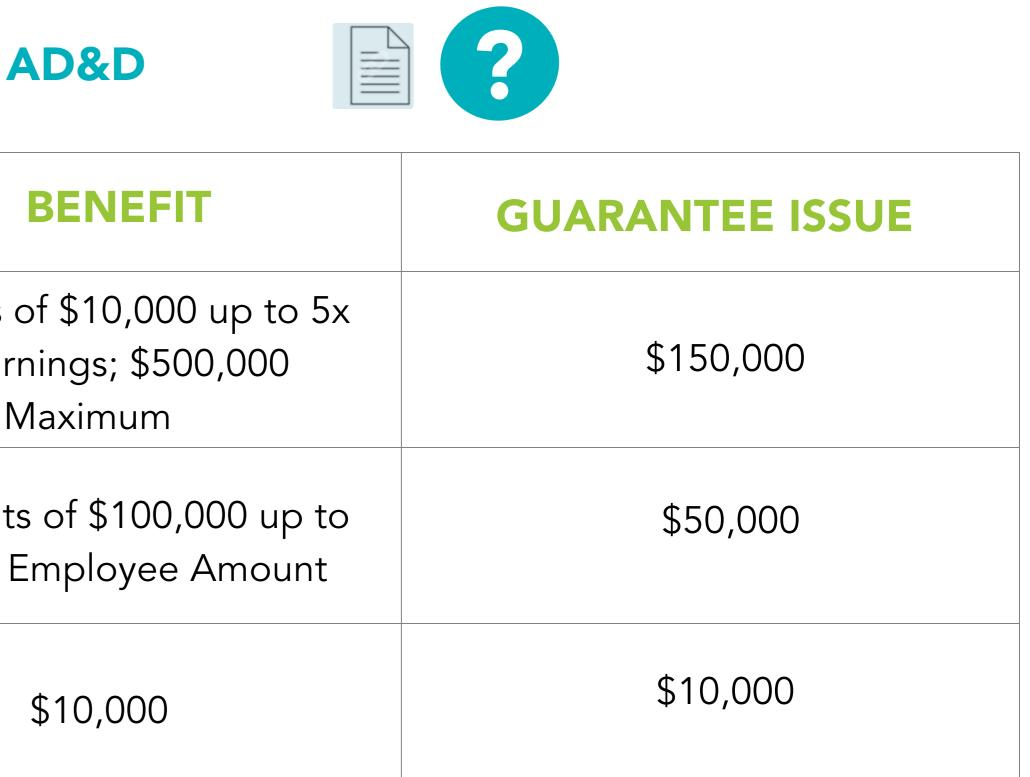
#### **VOLUNTARY LIFE AND AD&D**

n	of	\$150,000	
		\$150,000	

TIER	
EMPLOYEE	Increments your ear
SPOUSE	Increment 50% of I
CHILD	

The benefit plan information shown in this guide is illustrative only. To the extent the benefit plan information summarized herein differs from the underlying plan details specified in the insurance documents that govern the terms and conditions of the plans of







## **DISABILITY - THE HARTFORD**

Accidents and illnesses happen and often when we least expect them. Ensure you are financially prepared to stay afloat in the midst of a medical condition with disability insurance.

### VOLUNTARY **SHORT TERM DISABILITY**

BENEFIT	
DURATION	
ELIMINATION PERIOD	

#### LONG TERM DISABILITY

100% EMPLOYER PAID!

BENEFIT	60% of <u>y</u>
DURATION	Up to 3
ELIMINATION PERIOD	

The benefit plan information shown in this guide is illustrative only. To the extent the benefit plan information summarized herein differs from the underlying plan details specified in the insurance documents that govern the terms and conditions of the plans of insurance described in this guide, the underlying insurance documents will govern in all cases.



66.67% of your Earnings to a Maximum of \$750 a Week

24 Weeks

Illness: 14 Days Accident: 14 Days

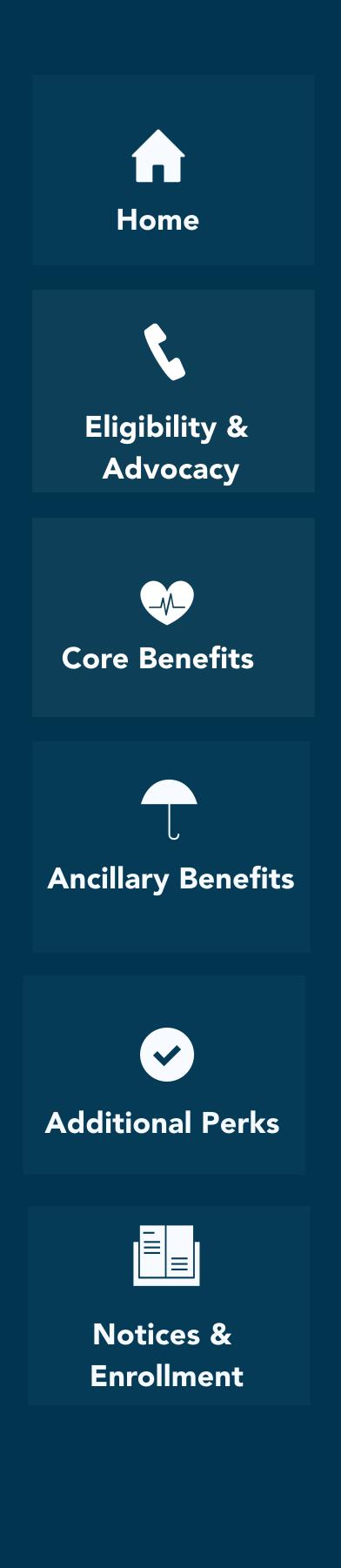


your earnings to a maximum of \$6,000 a Month

Social Security Normal Retirement Age

180 Days





## **SUPPLEMENTAL - ALLSTATE**

These plans compliment your medical plan. They help cover some of the gaps where you may experience out-ofpocket costs that aren't covered under your medical plan.



Accident insurance can help you pay for the out-of-pocket costs you may experience after an accident and pay regardless of any other insurance you have.

A limited benefit policy (not health insurance)

Allstate Accident Insurance pays you cash in the event you have an accident

Spend benefits on what you need — medical expenses, groceries, utilities

Benefits for common injuries like fractures, dislocations, and concussions

Benefits for emergency room visits, ambulance, hospital care, surgery and physical

The Accident Plan includes an outpatient physician treatment benefit that pays \$50 for up to two visits per covered person (max 4 per family). This can be used for annual physicals and other preventive visits.

The benefit plan information shown in this guide is illustrative only. To the extent the benefit plan information summarized herein differs from the underlying plan details specified in the insurance documents that govern the terms and conditions of the plans of insurance described in this guide, the underlying insurance documents will govern in all cases.

#### **CRITICAL ILLNESS**

	=
Į	

Being diagnosed with a critical illness can be devastating, both personally and financially. Breathe easier knowing critical illness insurance can help you pay your out-of-pocket expenses and allow you to focus on your health.

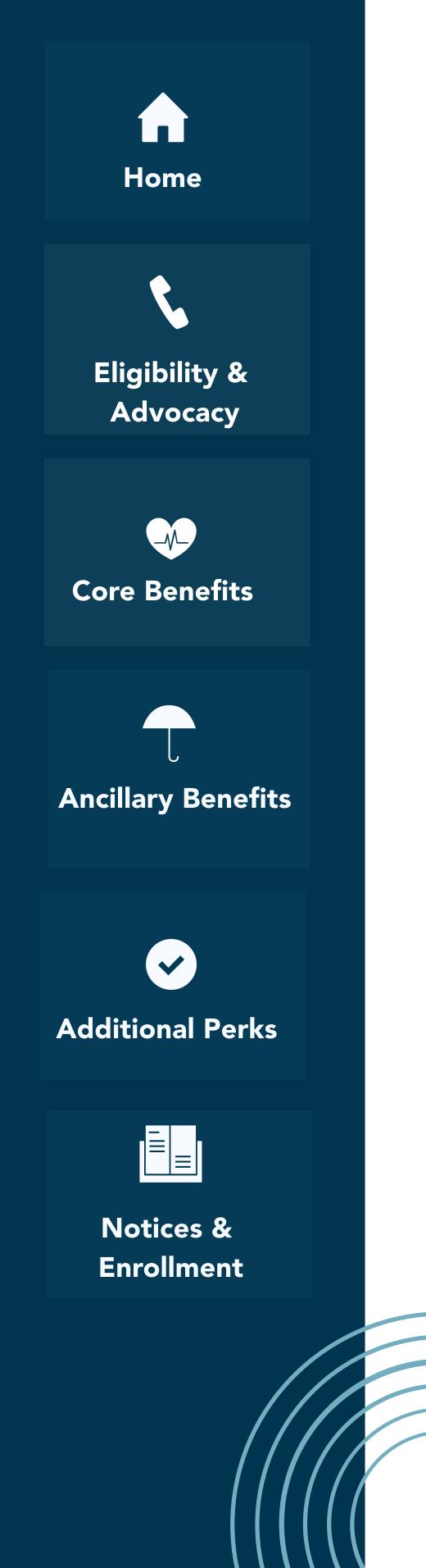
You may elect a lump sum amount of \$10,000 or \$20,000 for yourself, and 50% of your amount for any covered dependents.

A \$50 per covered person wellness benefit is included!

Pre-existing condition limits apply if you waived this benefit in the past. Any condition you were treated for may be excluded during the first 12 months of the policy







## 403(b) - PRINCIPAL

The key to saving for retirement is to start early and stay committed. Making the choice to invest in yourself by contributing to your employer sponsored retirement plan is a decision that may have a big impact on your ability to retire confidently.

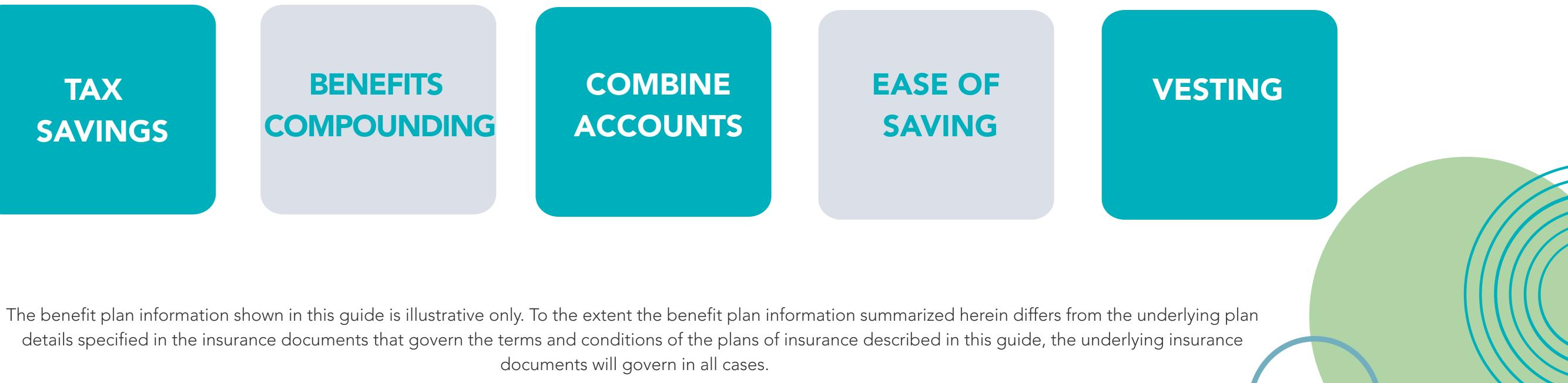


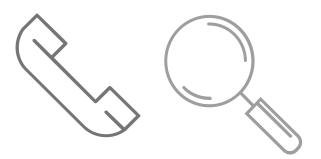


documents will govern in all cases.

YPE	Pre-Tax
CH	Take Advantage of the company match. CSCF contribute to the plan through salary deferral. after 6 months fro
	You are fully vested after 3 years of service, b contri
	Loans are permitted for hardship reasons principal

#### Hover over the icons below to learn a few benefits of contributing!





F matches 100% of the first 8% of the pay you The employer match starts first of the month rom date of hire.

but you are always vested in any money you ribute

such as medical care needs or purchasing a al residence



## **ADDITIONAL PERKS**

#### Lucky you! Your employer offers a handful of additional benefits to support you and your family as you juggle life's demands.



### Employee Education Assistance Program

We encourage professional growth through continuing education. CSCF assists active full-time employees, who hav worked here at least one (1) year, with reimbursement for certain educational expenses For more details, refer to the HR page on The Source.

The benefit plan information shown in this guide is illustrative only. To the extent the benefit plan information summarized herein differs from the underlying plan details specified in the insurance documents that govern the terms and conditions of the plans of insurance described in this guide, the underlying insurance documents will govern in all cases.



#### Volunteer Time Off

We are committed to give back to	Fin
the communities we serve. Through	we
the new CSCF Volunteer Time Off	on
(VTO) program, we can participate in	rela
meaningful and purposeful ways to	ho
help those in need. All active	life
CareerSourcers will be able use	Fin
eight (8) paid work hours to	ass
volunteer with a 501(c)(3) non-profit	situ
of their choice. For more details,	to
refer to the HR page on The Source.	fina
	the communities we serve. Through the new CSCF Volunteer Time Off (VTO) program, we can participate in meaningful and purposeful ways to help those in need. All active CareerSourcers will be able use eight (8) paid work hours to volunteer with a 501(c)(3) non-profit of their choice. For more details,



#### **Financial Elements**

Financial Elements is a financial wellness program that focuses on helping you understand your relationship to your money and how your decisions impact your life now and in the future. Financial mentors will assist in assessing your financial situation and developing steps to feel better about your financial situation. Enroll today!



## **ADDITIONAL PERKS**




#### Wellness

Access a national network of gyms for one low price as a member of Florida Blue. CSCF also has some exciting additional wellness opportunities that will be announced later in the year.



The benefit plan information shown in this guide is illustrative only. To the extent the benefit plan information summarized herein differs from the underlying plan details specified in the insurance documents that govern the terms and conditions of the plans of insurance described in this guide, the underlying insurance documents will govern in all cases.

Lucky you! Your employer offers a handful of additional benefits to support you and your family as you juggle life's demands.



Calm App

All staff can register for the Calm App for free! This app helps improve sleep quality, reduce stress or anxiety, and improve focus. Submit an HR Manage Engine ticket to get registered.

#### Paid Time Off and Holidays

All full-time CareerSourcers accrue PTO starting day one. Don't forget that you have 10 paid holidays per year. We encourage you to take time off and recharge.



## **EMPLOYEE NOTICES**

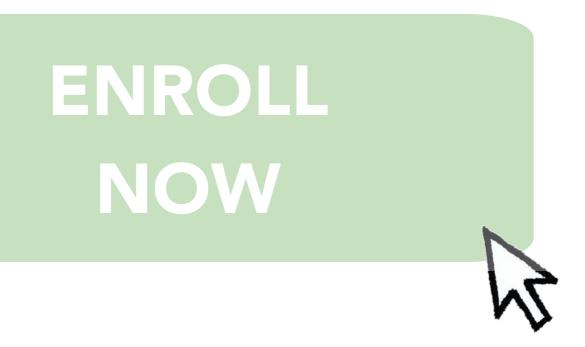
Please review the following required employee notices detailing your rights and options. You can also request a paper copy of any of these notices at any time.


## DOWNLOAD **NOTICES HERE**





Are you ready to make your benefit elections? Click the link below to log into your enrollment system and begin your enrollment.





## **READY TO ENROLL?**



#### EMPLOYEE ROSTER

Position/Title	Salary	Incentive
Accounting Manager	\$71,089.20	\$1,500.00
Accounting Specialist	\$46,110.06 - \$48,546.78	· )
Assistant Vice President of Special Projects	\$115,003.20	
Associate Manager of Communications	\$66,153.36	
Business Consultant	\$43,680.00 - \$51,503.30	\$1,000.00
Business Intelligence Manager	\$83,218.30	\$1,500.00
Business Services Consultant I	\$39,998.19 - \$47,564.40	<i>•••••••••••••••••••••••••••••••••••••</i>
Business Services Consultant II	\$43,912.96 - \$59,228.42	\$1,000.00
Business Services Consultant Lead	\$58,536.19 - \$61,954.05	\$1,000.00
Business Services Manager	\$80,687.36	+ ,
Career Coach	\$45,011.20 - \$50,003.20	\$1,000.00
Career Services Consultant I	\$34,229.31 - \$46,554.56	\$1,000.00
Career Services Consultant II	\$40,331.20 - \$59,682.69	\$1,000.00
Career Services Consultant Lead	\$46,811.65 - \$64,340.64	\$1,000.00
Career Services Coordinator	\$59,863.44	\$1,500.00
Career Services Manager	\$71,385.60 - \$78,502.53	\$1,500.00
Chief Executive Officer/President	\$223,532.40	\$22,353.24
Chief Financial Officer/First Vice President	\$178,983.17	\$16,108.49
Chief Operating Officer/First Vice President	\$177,262.18	\$10,635.73
Communications Manager	\$72,421.44	\$1,500.00
Contracts Management Specialist	\$74,496.24	\$1,000.00
Controller	\$114,485.28	\$2,000.00
CRM Salesforce Manager	\$77,464.40	φ2,000.00
Data Analyst	\$70,012.80	
Data Reporting Specialist	\$57,417.36	
Director of Corporate Communications	\$103,001.60	
Director of Human Resources	\$96,342.27	\$2,000.00
Director of Information Technology	\$114,485.28	\$2,000.00
Director of Service Delivery	\$99,921.54	\$2,000.00
Economic Development Liaison	\$66,143.38 - \$70,736.64	\$2,000.00
Executive Assistant	\$57,801.95	
Executive Board Coordinator	\$60,030.05	
Executive Operations Coordinator	\$55,316.77	
Facilities Manager	\$86,027.76	\$1,500.00
Field Support Technician	\$43,680.00	÷ 1,000.00
Helpdesk Technician	\$46,126.08	
Human Resources Coordinator	\$42,706.77	
Human Resources Manager	\$74,262.66	\$1,500.00
Human Resources Recruiter	\$58,254.98	\$1,000.00
Human Resources Specialist	\$52,003.33	\$1,000.00
IT Operations Manager	\$85,208.45	
Learning Liaison	\$55,766.67	
Neighborhood Navigator	\$43,680.00 - \$46,009.60	
Neighborhood Navigator Lead	\$55,477.34	
Operations Manager	\$92,541.70	
Program Manager	\$63,814.40 - \$74,890.19	\$1,500.00
Program Manager- Business Engagement	\$70,680.48	φ1,000.00
Program Manager- Careers	\$86,285.89	\$2,000.00
	ψ00,203.09	ψ2,000.00



#### EMPLOYEE ROSTER

Program Manager- Technical Training	\$62,670.40	
Public Sector Program Coordinator	\$52,000.00	
Senior Accounting Specialist	\$58,749.60	\$1,000.00
Senior Career Services Manager	\$85,009.60	\$1,500.00
Senior Director of Planning & Policy	\$110,270.16	\$2,000.00
Senior Human Resources Manager	\$81,163.26	\$1,500.00
Senior Manager of Procurement and Contracts	\$89,260.08	\$1,500.00
Senior Marketing Outreach Coordinator	\$64,009.09	\$1,000.00
Senior Payroll Benefits Analyst	\$60,030.05	
Senior Project Manager	\$81,463.20	\$1,500.00
Systems Administrator	\$85,208.45	
Training Accounts Manager	\$63,446.66	\$1,500.00
User Experience Support Technician	\$58,749.60	\$1,000.00
Vice President of Human Resources	\$147,005.04	\$13,965.48
Vice President of Innovation and Technology	\$149,087.74	\$13,417.90
Vice President of Service Delivery	\$145,604.99	\$10,192.35
Vice President of Strategic Communications	\$143,031.20	\$5,721.25
Vice President of Strategic Partnerships	\$143,031.20	\$5,721.25
Virtual Services Coordinator	\$51,051.52	\$1,500.00
Youth Program Coordinator	\$56,666.48	
Youth Services Manager	\$62,408.32	